# **Thank You For Joining Us!**

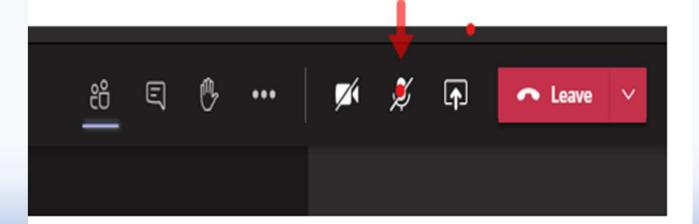
# The Native American Parent Advisory Committee Meeting Will Begin Shortly~

# Housekeeping

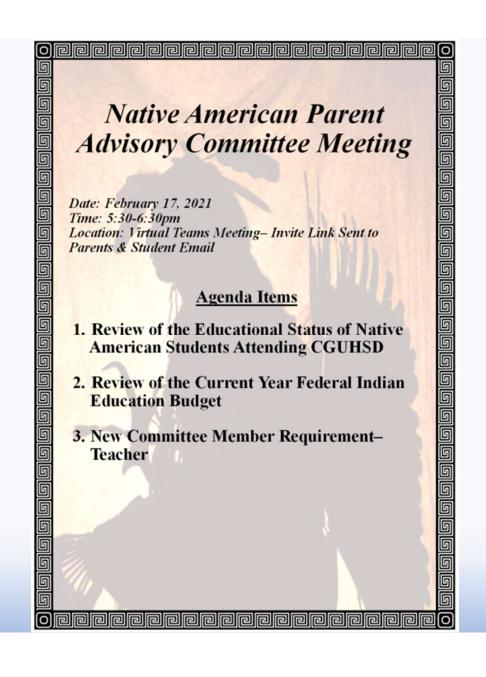
We will be muting everyone- decrease noise. We <u>do</u> want to hear from you. -Click On Chat Icon -See Conversation **Meeting chat** This meeting chat is muted. Settings Gardner, Marilyn renamed the meeting to Teams meeting. 11:38 AM Meeting started 11:42 AM Hello I have a question Type a new message -Ask a Question **€** ⊕ ...

# Housekeeping

- -You can also "unmute" yourself to ask a question
- -Simply click here



# President Call to Order NAPAC Roll Call- Tina



- -Motion to Accept Meeting Agenda
- -Second the Motion
- -Roll Call Vote

# Native American Parent Advisory Committee Meeting Date: February 17, 2021 Time: 5:30-6:30pm Location: Virtual Teams Meeting- Invite Link Sent to Parents & Student Email **Agenda Items** 1. Review of the Educational Status of Native American Students Attending CGUHSD 2. Review of the Current Year Federal Indian **Education Budget** 3. New Committee Member Requirement-Teacher

# Native Student Enrollment

#### **40th Day Count**

#### 2019-2020

• **CG** = 334 **VG**= 146 **Total = 480** 

## 2020-21

• **CG** =303 **VG** = 155 **Total** = **458** 

#### 2020-21 (Current)

**Total District Native Enrollment: 434** 

# Advanced Placement Classes

#### **Casa Grande Union HS**

- 2019-20 = 17
- 2020-21 = 07

#### **Vista Grande HS**

- 2019-20 = 03
- 2020-21 = 02

# Fall Semester 1- 2020

• Native Students Classes Failed:

<u>Casa Grande Union HS</u> 449

Vista Grande HS 292

# Credit Recovery (Full Time E-Lab)

#### **Casa Grande Union HS**

- 122 Total
- 28 Native Students (23%)

#### **Vista Grande HS**

- 130 Total Students
- 18 Native Students (14%)

# 2018 State Testing Results English Proficiency

## • English 9

- All District Ethnicity = 30%
- District Native Students = 05% Statewide Native Students = 20%

## • English 10

- All District Ethnicity = 24%
- District Native Students = 05% Statewide Native Students = 14%

#### • English 11

- All District = 24%
- District Native Students = 14% Statewide Native Students = 12%

# 2018 State Testing Results Math Proficiency

#### Algebra I

- All District Ethnicity = 18%
- District Native Students = 08% Statewide Native Students = 20%

#### Geometry

- All District Ethnicity = 19%
- District Native Students = 04% Statewide Native Students = 17%

#### Algebra II

- All District = 27%
- District Native Students = 25% Statewide Native Students = 17%

# 2020-21 AzM2 Spring Testing: TBD

• ELA & Math: 4/5-4/21

All Sophomores

• Science (pilot): 3/22-4/30

All Juniors

All testing will take place in person on the school campus

# Staff Professional Development

January 6, 2020: Cultural Awareness Training

(Marjarie Juan- subsequent trainings)

February 5, 2020: Suicide Prevention

(Anna Pacheco)

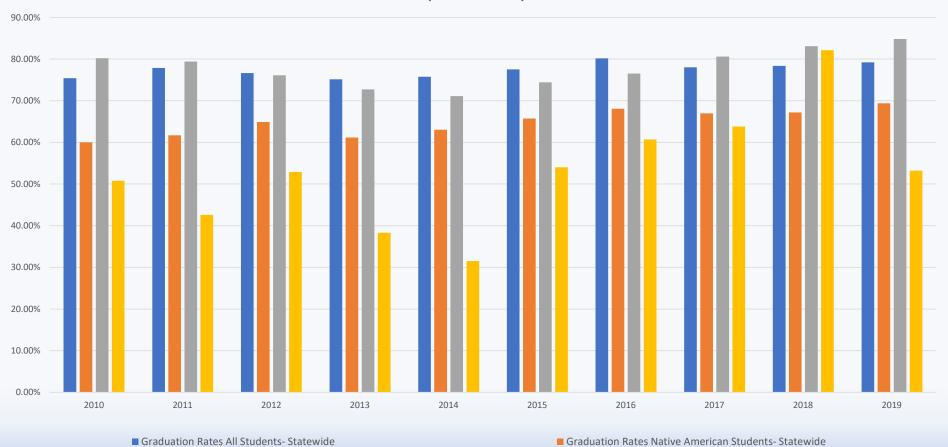
January 4, 2021: Cultural Diversity and Inclusion of Native Students

(Ginger Martin)

# District Spring Testing

 District assessments scheduled for Math and ELA all grades to determine learning needs for SY 2021-22


# Graduation Rate Comparison- CGUHSD (4 Year Seniors)

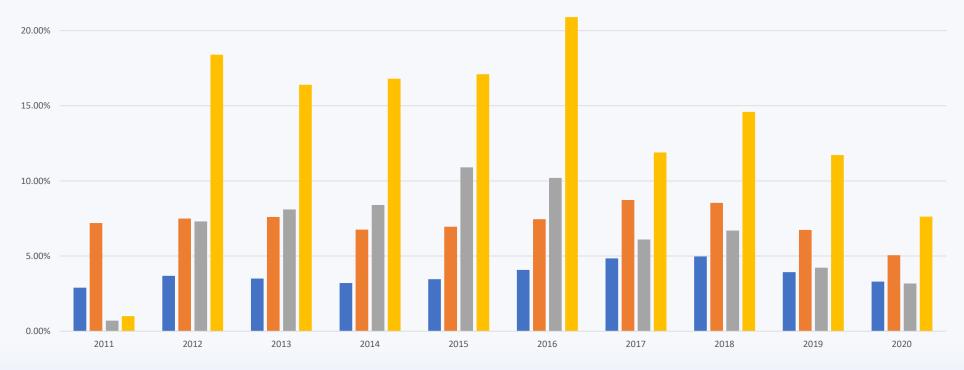


■ Graduation Rates Native American Students- CGUHSD

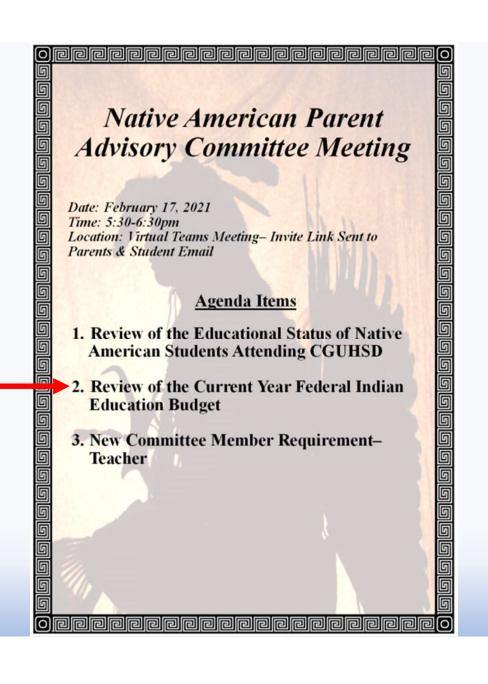
■ Graduation Rates All Students- CGUHSD

#### **Drop Out Rate Comparison-CGUHSD**





■ Drop Out Rates All Students- Statewide ■ Drop Out Rates All Students- CGUHSD ■ Drop Out Rates Native American Students- Statewide ■ Drop Out Rates Native American Students- CGUHSD



FY20-21 Federal Title VI Indian Education Grant	
Budgeted Items	Budget
Native American Education Liaison Salary50 FTE	*Started in December- not full \$9,397.80contract pay
Native American Education Liaison Benefits	\$5,407.56
Student Tutoring Salary	\$6,000.00
Student Tutoring Benefits	\$1,500.00
Cultural Resource Specialist	\$4,596.64
Supplies- During School Year Credit Recovery Program- Edgenuity Access	\$15,000.00
Supplies- Student Services Related to 1 to 1 Computers (Fees, WiFi/Internet hotspots etc)	\$13,000.00
Student Course Fees- PASS, CTE, AP, SAT, ACT, Credit Recovery Summer School etc	\$14,000.00
Student Activities Related to Services- College visits, conferences, staff & dancers for annual Native American Heritage Pow Wow and student materials	\$12,000.00
Staff Professional Development- Registrations	\$1,000.00
Out of District Travel- Per Diem	\$5,000.00
	\$86,902.00

#### **FY20-21 Title I Program**

Support the following additional educational services:

- -Reading support through Read 180, System 44 and Second Chance Reading programs
- -Before school, lunch-time and after school tutoring
- -Credit recovery summer school programming

- -Math support through TNT Math lab
- -Homeless (McKinney-Vento) support including school supplies, personal necessity needs (clothing/hygiene) and course fees

# Staff Supports for Students

## Johnson O'Malley Program Student Advisors

**CG- Gene Manuel** 



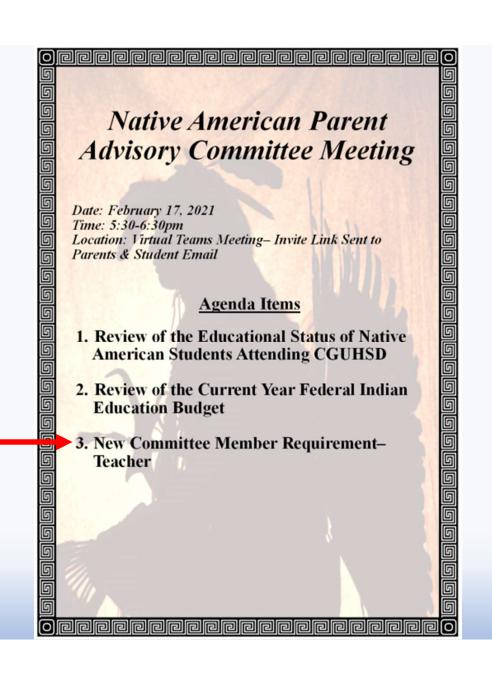
CG- Carla Al-Harthi



VG- Lynette Hinojos



\*JOM Support Through Gila River



- -Motion to Adjourn
- -Second the Motion
- -Roll Call Vote